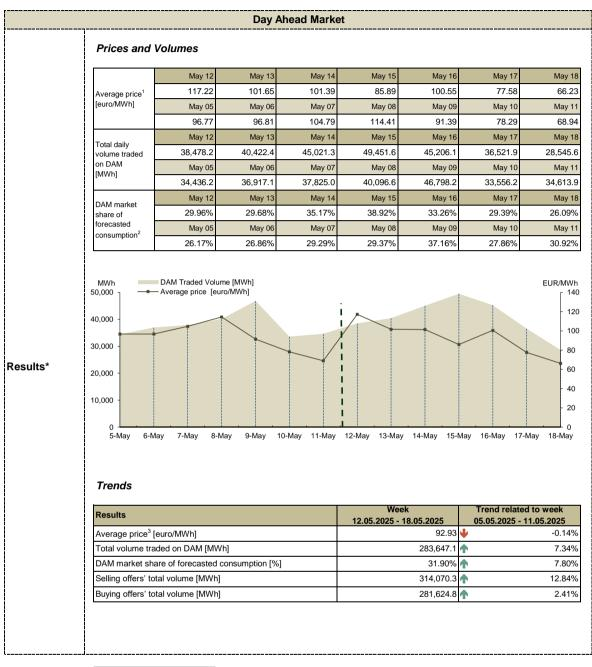
WEEKLY REPORT 12.05.2025 - 18.05.2025

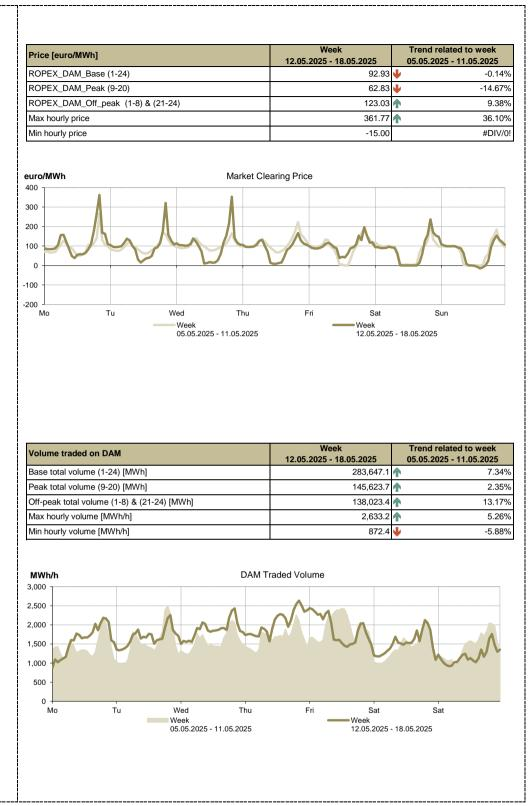


¹ The arithmetic mean of the prices corresponding to all hourly intervals from a day.

² Represents the final approximation of the net consumption, published by TSO in the trading day that proceeds the delivery day.

³ The arithmetic mean of the prices corresponding to all hourly intervals from the analysed week.

* Beginning with delivery day November 12, 2014, trading on the DAM is carried out in CET hours.



					- 3 -			
			Intr	aday Market				
	Prices							
Results IDM - 60 min *		12 May	13 May	14 May	15 May	16 May	17 May	18 May
	ROPEX_	131.67	98.77	96.10	87.28	120.26	111.05	82.98
	ID_Base (1-24) [euro/MWh]	05 May	06 May	07 May	08 May	09 May	10 May	11 May
		101.51	114.24	94.62	118.38	93.40	89.99	56.75
	Volume	.						
		12 May	13 May	14 May	15 May	16 May	17 May	18 Ma
	Sell Hourly	1,126.9	2,200.4	2,320.2	1,588.6	1,090.5	3,099.0	2,665.2
	Trades [MWh]	05 May	06 May	07 May	08 May	09 May	10 May	11 Ma
		1,177.3	1,509.6	4,218.5	1,412.9	2,274.0	806.1	2,431.
		12 May	13 May	14 May	15 May	16 May	17 May	18 Ma
	Buy Hourly Trades	2,441.5	1,758.8	2,885.8	1,814.3	3,974.4	4,278.3	4,291.
	Trades [MWh]	05 May	06 May	07 May	08 May	09 May	10 May	11 Ma
		3,468.0	3,281.0	2,086.7	1,993.9	3,543.2	2,458.5	2,590.
i		12 May	13 May	14 May	15 May	16 May	17 May	18 Ma
	Sell Block Trades	-	-	-	-	-	-	
	[MWh]	05 May	06 May	07 May	08 May	09 May	10 May	11 Ma
		-	-	-	-	-	-	
		12 May	13 May	14 May	15 May	16 May	17 May	18 Ma
	Buy Block Trades	-	-	-	-	-	-	
	[MWh]	05 May	06 May	07 May	08 May	09 May	10 May	11 Ma
		-	-	-	-	-	-	
	Share of for							
	Share of	12 May	13 May	14 May	15 May	16 May	17 May	18 Ma
	forcasted	2.68%	2.84%	3.92%	2.60%	3.61%	5.68%	6.10%
	consumption [%]	05 May	06 May	07 May	08 May 2.40%	09 May	10 May	11 Ma
	ļ L L	3.47%	3.38%	4.72%	2.40%	4.42%	2.65%	4.37%
	MWh		IDM - 60 m	in -Traded Volume**		ROPEX_ID_Base (1	-24)	euro/MWh
	8,000							<mark>ر 14</mark> 0
						•		- 120
	6,000 -					\sim		-
	0,000				*	\sim		- 100
	1 000							- 80
	4,000 -							r 60
				I				Ĭ
	2,000 -							- 40
								- 20
	0							0
	28-Apr 29-Ap	or 30-Apr 1-N	lay 2-May 3	3-May 4-May	5-May 6-May	7-May 8-Ma	y 9-May 10-N	lay 11-May
	IDM operationa ** traded volume				NRE no 202 / 20	19		
	Prices							
	FILCES	12 May	13 May	14 May	15 May	16 May	17 May	18 Ma
	ROPEX_	12 May 118.96	98.13	92.05	87.80	112.66	17 May 107.28	80.2
	ID_Base (1-96)		98.13 06 May		87.80 08 May			
	[euro/MWh]	05 May	06 May	07 May	U8 May	09 May	10 May	11 Ma

[euro/MWh] 93.28 106.04 94.16 119.69 93.67 91.36 Volume 12 May 13 May 14 May 15 May 16 May 17 May 987.5 495.9 881.2 839.8 340.5 510.3 Sell Trades Results [MWh] 05 May 06 May 07 May 08 May 09 May 10 May IDM - 15 min *** 775.2 591.3 1,016.5 550.8 736.7 467.9 12 May 13 May 15 May 17 May 14 May 16 May Buy Trades [MWh] 509.4 672.6 599.7 708.8 564.8 683.6 05 May 06 May 07 May 08 May 09 May 10 May 712.9 637.8 604.3 632.3 702.2 569.1 Share of forcasted consumption 14 May 15 May 16 May 17 May 12 May 13 May Share of 0.77% 1.13% 1.22% 1.21% 0.65% 0.94% forcasted 05 May 06 May 07 May 08 May 09 Ma 10 May consumption [%] 1.12% 0.88% 1.24% 0.85% 1.12% 0.81% MWh IDM - 15 min -Traded Volume 2,000 1,750 1,500 T Т 1.250 1,000 н 750 500 I.

55.07

18 May

596.4

11 May

778.5

18 May

1,027.9

11 May

403.8

18 May

1.47%

11 May

1.05%

140

112

84

56

28

0

8-May 9-May 10-May 11-May

euro/MWh

IDM - 15 min - operational from February, 2021 according to Order ANRE no 230/2020

3-May

2-May

5-May

6-May

7-May

4-May

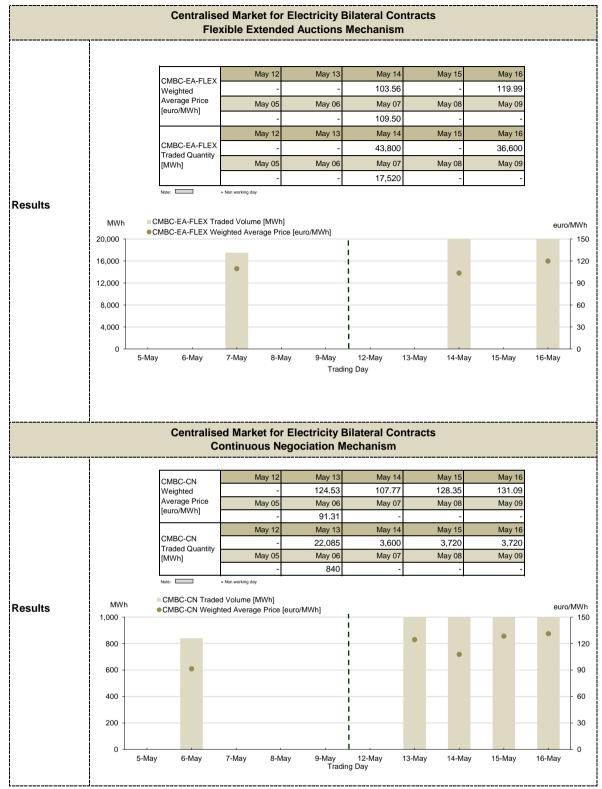
250 0

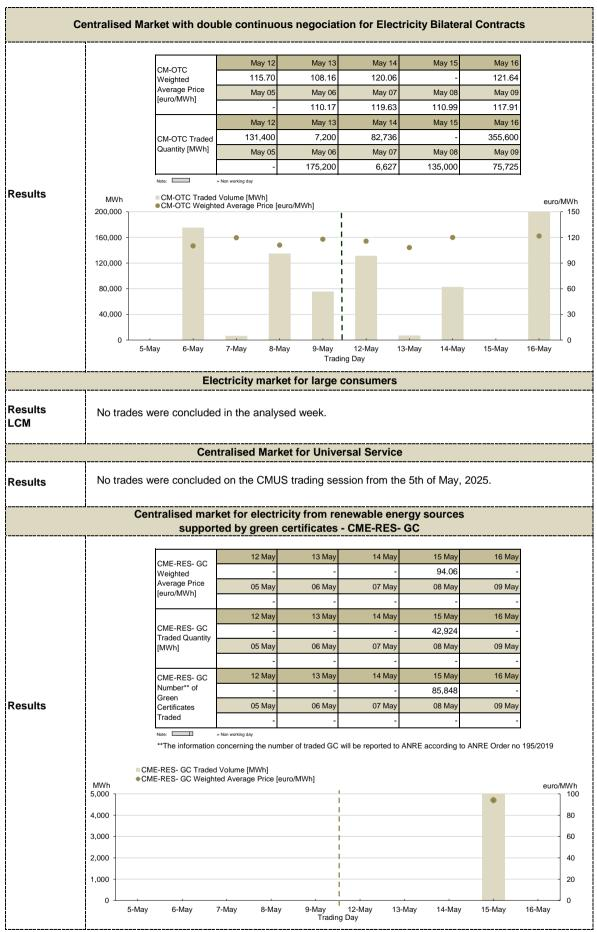
28-Apr

29-Apr

30-Apr

1-May





- 5 -

			Day Ahead I	Aarket for Na	tural Gas			
	Prices and	l Volumes						
			· · · · · · · · · · · · · · · · · · ·					
	Weighted	May 12	May 13	May 14	May 15	May 16	May 17	May
	Average Price [lei/MWh]	May 05	6 May 06	May 07	May 08	May 09	May 10	May
		-		-	-	-	-	
	Total daily volume traded	May 12	May 13	May 14	May 15	May 16	May 17	May
	on DAM-NG	May 05	5 May 06	May 07	May 08	May 09	May 10	May
	[MWh]	-		-	-	-	-	
		Total daily volume trade Weighted Average Pric		1]				lei/MWh
	120							120
	90 -			1				- 90
				1				
esults	60 -			1				- 60
	30 -							- 30
				I				
	0	6-May 7-May	8-May 9-May	10-May 11-May	12-May 13-May	14-May 15-May	16-May 17-May	0 18-May
	J-Way	0-iviay 7-iviay	o-way 5-way	To-Iviay TT-Iviay	12-way 13-way	14-iviay 13-iviay	TO-Way Tr-Way	10-Iviay
	Trends							
				Week Trend related to week				
					We	eek	Trend relation	ted to week
	Results					eek - 18.05.2025		ted to week - 11.05.2025
	Weighted Aver	rage Price [lei/MV						
	Weighted Aver	rage Price [lei/MW raded on DAM-NG						
	Weighted Aver							
	Weighted Aver	raded on DAM-N	G [MWh]: Centralised	Market for N	12.05.2025			
	Weighted Aver	raded on DAM-N	G [MWh]: Centralised	Market for Na echanism P(12.05.2025			
	Weighted Aver	raded on DAM-N	G [MWh]: Centralised		12.05.2025			
	Weighted Aver	raded on DAM-NG	G [MWh]: Centralised	echanism P(12.05.2025 atural Gas CGN-LN	- 18.05.2025 - -	05.05.2025	- 11.05.2025
	Weighted Aver	weighted Average Price	G [MWh]: Centralised I Trading M May 12	echanism P(May 13	12.05.2025 atural Gas CGN-LN May 14	- 18.05.2025 - - - - - - - - - - - - - - - - - - -	05.05.2025 May 16	- 11.05.2025
	Weighted Aver	raded on DAM-NG	G [MWh]: Centralised Trading M	echanism P(May 13	12.05.2025 atural Gas CGN-LN May 14	- 18.05.2025 - - - - - - - - - - - - - - - - - - -	05.05.2025 May 16	- 11.05.2025
	Weighted Aver	Weighted Average Price [lei/MWh]	G [MWh]: Centralised I Trading M May 12	May 13 May 13 May 06	12.05.2025 atural Gas CGN-LN May 14 - May 07	- 18.05.2025 - - - - - - - - - - - - - - - - - - -	05.05.2025 May 16 May 09	- 11.05.2025
	Weighted Aver	Weighted Average Price [lei/MWh] PCGN-LN Traded Quantity	G [MWh]: Centralised Trading M May 12 May 05 May 05 May 12	May 13 May 13 May 06 May 06 May 13	12.05.2025 atural Gas CGN-LN May 14 	- 18.05.2025 	05.05.2025	- 11.05.2025
	Weighted Aver	Weighted Average Price [lei/MWh] PCGN-LN	G [MWh]: Centralised I Trading M May 12 May 05	May 13 May 13 May 06 May 06 May 13	12.05.2025 atural Gas CGN-LN May 14 	- 18.05.2025 - - - - - - - - - - - - - - - - - - -	05.05.2025	- 11.05.2025
esults	Weighted Aver	Weighted Average Price [lei/MWh] PCGN-LN Traded Quantity	G [MWh]: Centralised Trading M May 12 May 05 May 05 May 12	May 13 May 13 May 06 May 06 May 13	12.05.2025 atural Gas CGN-LN May 14 	- 18.05.2025 	05.05.2025	- 11.05.2025
esults	Weighted Aver Total volume to	Weighted Average Price [lei/MWh] PCGN-LN Traded Quantity [MWh]	G [MWh]: Centralised Trading M May 12 May 05 May 05 May 05 May 05 May 05 May 05	echanism P(May 13 - - - - - - - - - - - - - - - - - - -	12.05.2025 atural Gas CGN-LN May 14 	- 18.05.2025 	05.05.2025	- 11.05.2025
esults	Weighted Aver	Weighted Average Price [lei/MWh] PCGN-LN Traded Quantity [MWh]	G [MWh]: Centralised Trading M May 12 May 05 May 12 May 05	echanism P(12.05.2025	- 18.05.2025 	05.05.2025	- 11.05.2025
esults	Weighted Aver Total volume to	Weighted Average Price [lei/MWh] PCGN-LN Traded Quantity [MWh]	G [MWh]: Centralised Trading M May 12 May 05 May 12 May 05 May 05 May 05 May 12 May 05 May 12 May 05 May 12 May 05 May 14 May 05 May 05 May 14 May 05	echanism P(May 13 - May 06 - May 06 - May 06 - - - - - - - - - - - - -	12.05.2025	- 18.05.2025 	05.05.2025	- 11.05.2025
esults	Weighted Aver Total volume to MWh 60,000	Weighted Average Price [lei/MWh] PCGN-LN Traded Quantity [MWh]	G [MWh]: Centralised Trading M May 12 May 05 May 12 May 05 May 05 May 05 May 12 May 05 May 12 May 05 May 12 May 05 May 14 May 05 May 05 May 14 May 05	echanism P(May 13 - May 06 - May 06 - May 06 - - - - - - - - - - - - -	12.05.2025	- 18.05.2025 	05.05.2025	- 11.05.2025
esults	MWh 60,000 40,000	Weighted Average Price [lei/MWh] PCGN-LN Traded Quantity [MWh]	G [MWh]: Centralised Trading M May 12 May 05 May 14 May 05 May 05 May 14 May 05	echanism P(12.05.2025	- 18.05.2025 	05.05.2025	- 11.05.2025
esults	MWh 60,000 50,000 30,000	Weighted Average Price [lei/MWh] PCGN-LN Traded Quantity [MWh]	G [MWh]: Centralised Trading M May 12 May 05 May 14 May 05 May 05 May 14 May 05	echanism P(12.05.2025	- 18.05.2025 	05.05.2025	- 11.05.2025
esults	Weighted Aver Total volume to NW/h 60,000 50,000 40,000 20,000	Weighted Average Price [lei/MWh] PCGN-LN Traded Quantity [MWh]	G [MWh]: Centralised Trading M May 12 May 05 May 14 May 05 May 05 May 14 May 05	echanism P(12.05.2025	- 18.05.2025 	05.05.2025	- 11.05.2025
esults	MWh 60,000 50,000 30,000	Weighted Average Price [lei/MWh] PCGN-LN Traded Quantity [MWh]	G [MWh]: Centralised Trading M May 12 May 05 May 14 May 05 May 05 May 14 May 05	echanism P(12.05.2025	- 18.05.2025 	05.05.2025	- 11.05.2025