

Romanian gas and electricity market operator

# **Opcom**

MONTHLY MARKET REPORT
MAY 2022



Day-Ahead Market - May 2022

## Number of registered participants on Day Ahead Market: **335**Number of active market participants [participants/month]: **216**

Average number of active market participants [participants/day]: **201** 

Average price (arithmetic mean) [euro/MWh]: **202.25** Average price (weighted mean) [euro/MWh]: **206.07** 

Total traded volume [MWh]: **2,117,089.7** Average traded volume [MWh/h]: **2,845.6** 

DAM Share of forecasted net consumption [%]: **50.07** 

Value [mil. euro]: 436.28

Period	Total Traded Volume [MWh]	Average Traded Volume [MWh/h]	DAM Share [%]	Average Price [euro/MWh]	Value of Transactions [euro]
May 2021	2,366,562.2	3,180.9	54.81%	58.74	141,512,310.00
May 2022	2,117,089.7	2,845.6	50.07%	202.25	436,279,138.09
Variation	-10.54%	<b>▼</b> -10.54%	-8.66%	<b>+244.30%</b>	+208.30%

Period	Total Traded Volume [MWh]	Average Traded Volume [MWh/h]	DAM Share [%]	Average Price [euro/MWh]	Value of Transactions [euro]
April 2022	2,007,699.5	2,788.5	47.74%	174.30	360,328,398.96
May 2022	2,117,089.7	2,845.6	50.07%	202.25	436,279,138.09
Variation	+5.45%	+2.05%	<b>+4.87%</b>	+16.03%	+21.08%

#### **Intraday Market - May 2022**

Number of registered participants on IDM: 145

Number of active market participants [participants/month]: 69

Average price (weighted mean) [euro/MWh]: 192.60

Total traded volume [MWh]: **89,999.6** Average traded volume [MWh/h]: **121.0** 

IDM Share of forecasted net consumption [%]: 2.13

Value [mil. euro]: **17.33** 

Period	Total Traded Volume [MWh]	Average Traded Volume [MWh/h]	IDM Share [%]	Average price (weighted mean) [euro/MWh]	Value of Transactions [euro]
May 2021	124,419.1	167.2	2.88%	60.24	7,495,334.38
May 2022	89,999.6	121.0	2.13%	192.60	17,333,508.45
Variation	-27.66%	-27.66%	-26.14%	+219.70%	+131.26%

Period	Total Traded Volume [MWh]	Average Traded Volume [MWh/h]	IDM Share [%]	Average price (weighted mean) [euro/MWh]	Value of Transactions [euro]
April 2022	108,889.4	151.2	2.59%	173.68	18,911,380.65
May 2022	89,999.6	121.0	2.13%	192.60	17,333,508.45
Variation	<b>▼</b> -17.35%	<b>▼</b> -20.01%	<b>▼</b> -17.80%	+10.89%	<b>▼</b> -8.34%

#### **Centralised Market for Bilateral Contracts - May 2022**

#### Extended Auctions Mechanism - CMBC - EA operational until May 8, 2020

Traded Bilateral Contracts with Delivery in May:

• Number: 36

• Total traded volume [MWh]: 122,160.000

Market Share of forecasted net consumption [%]: 2.89
Average price (weighted mean) [euro/MWh]: 55.15

• Value [mil. euro]: 6.74

#### Flexible Extended Auctions Mechanism - CMBC - EA - flex

Number of registered participants on CMBC-EA: 173

Number of active market participants [participants/month]: 27

Bilateral Contracts Traded in May:

• Number: **18** 

• Total traded volume [MWh]: **703,105.000** 

• Average price (weighted mean) [euro/MWh]: 241.29

• Value [mil. euro]: **169.65** 

Traded Bilateral Contracts with Delivery in May:

• Number: **409** 

• Total traded volume [MWh]: 1,659,349.920

• Market Share of forecasted net consumption [%]: **39.24** 

• Average price (weighted mean) [euro/MWh]: 95.07

• Value [mil. euro]: **157.75** 

#### **Continuous Negotiation mechanism**

Number of registered participants on CMBC-CN: 184

Number of active market participants [participants/month]: 21

Standard Contracts traded in May:

• Number of forward contracts: **345** 

• Total traded volume [MWh]: 14,016.00

• Average price (weighted mean) [euro/MWh]: 248.21

• Value [mil. euro]: 3.48

Traded Standard Contracts with Delivery in May:

• Number of forward contracts: 3,651

• Total traded volume [MWh]: 243,811.20

• Market Share of forecasted net consumption [%]: **5.77** 

• Average price (weighted mean) [euro/MWh]: 110.94

• Value [mil. euro]: 27.05

### Centralised Market with double continuous negotiation for Electricity Bilateral Contracts

#### - May 2022

Number of registered participants on CM-OTC: **86** 

Number of active market participants [participants/month]: **30** 

Bilateral Contracts Traded in May:

• Total traded volume [MWh]: 857,641.0

• Average price (weighted mean) [euro/MWh]: 256.18

• Value [mil. euro]: 219.71

Traded Bilateral Contracts with Delivery in May:

• Total traded volume [MWh]: 1,523,616.0

• Market Share of forecasted net consumption [%]: 36.03

Average price (weighted mean) [euro/MWh]: 115.87

• Value [mil. euro]: 176.54

#### **Centralised Market for Universal Service - May 2022**

Number of registered participants on CMUS: 15

Number of active market participants [participants/month]: 1

Contracts Traded in May:

- Number: 0
- Total traded volume [MWh]: 0
- Average price (weighted mean) [euro/MWh]: -
- Value [mil. euro]: 0.00

Traded Contracts with Delivery in May:

- Number: 0
- Total traded volume [MWh]: 0
- Market Share of forecasted net consumption [%]: 0.00
- Average price (weighted mean) [euro/MWh]: -
- Value [mil. euro]: 0.00

#### Centralised Market for Electricity from Renewable Energy Sources Supported by Green Certificates

- May 2022

Number of registered participants on CME-RES-GC: **148**Number of active market participants [participants/month]: **31** 

Contracts Traded in May:

• Number: 27

Electricity:

- Total traded volume [MWh]: 109,145.5
- Average price (weighted mean) [euro/MWh]: 169.16
- Value [mil. euro]: 18.46

Green Certificates:

- Number: **517,041**
- Average price (weighted mean) [euro/certificate]: 29.40

Traded Contracts with Delivery in May:

• Number: **42** Electricity:

- Total traded volume [MWh]: 39,332.6
- Market Share of forecasted net consumption [%]: 0.93
  Average price (weighted mean) [euro/MWh]: 73.25
- Value [mil. euro]: **2.88**

#### **Green Certificates Market - May 2022**

Number of registered participants on Green Certificates Market: 906

#### **Green Certificates anonymous Centralised Spot Market**

Number of active market participants [participants/month]: 232

Green Certificates traded in May:

- Number: **16,471**
- Average price (weighted mean) [euro/certificate]: 29.40

#### **Green Certificates anonymous Centralised Term Market**

Number of active market participants [participants/month]: 55

Green Certificates traded in May:

- Number: 0
- Average price (weighted mean) [euro/certificate]:

#### Day Ahead Market for Natural Gas - May 2022

Number of registered participants on DAM-NG: 22

Number of active market participants [participants/month]: 0

Average price (weighted mean) [lei/MWh]: -

Total traded volume [MWh]: **0** 

Value [mil. lei]: 0.00

#### Centralised Market for Natural Gas - Trading Mechanism PCGN-LN - May 2022

Number of registered participants on PCGN-LN: 24

Number of active market participants [participants/month]: 0

Standard Contracts traded in May:

- Total traded volume [MWh]: **0**
- Average price (weighted mean) [lei/MWh]: -
- Value [mil. lei]: **0.00**

Traded Standard Contracts with Delivery in May:

- Total traded volume [MWh]: **0**
- Average price (weighted mean) [lei/MWh]: -
- Value [mil. lei]: **0.00**

For more information about the Power Market results of the analyzed month, the reader is referred to OPCOM website: <a href="https://www.opcom.ro">www.opcom.ro</a>

Day Ahead Mai	rket Prices (e	euro/MWh)					May 2022
Base (1-24)			Peak (9-20)		Off-Peak (1-	8, 21-24)	
202.25		+16.03%	194.18	+13.22%	210.32		+18.76%

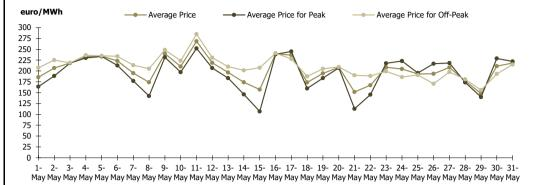


Figure 1: Daily DAM price development (base, peak and off-peak)

Day Ahead Market			May 2022
Traded Volume [MWh]		Market Share [%]	
2,117,089.7	+5.45%	50.07	

Utilisation Rate of ATC available for DAM - SDAC Coupling Results				
May 2022	RO->HU	HU->RO	RO->BG	BG->RO
ATC available for DAM (MWh)	556,876.0	613,324.0	935,736.0	1,037,470.0
DAM Cross Border Flow (MWh)	140,906.8	161,271.2	98,860.9	160,707.0
Utilisation Rate of ATC for DAM (%)	25.30%	26.29%	10.57%	15.49%

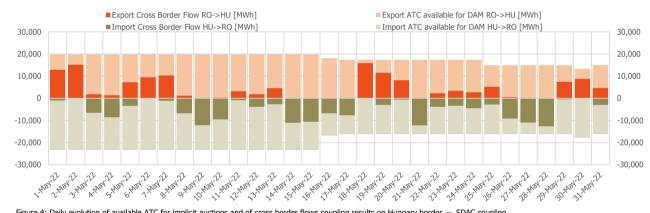


Figure 4: Daily evolution of available ATC for implicit auctions and of cross border flows coupling results on Hungary border - SDAC coupling

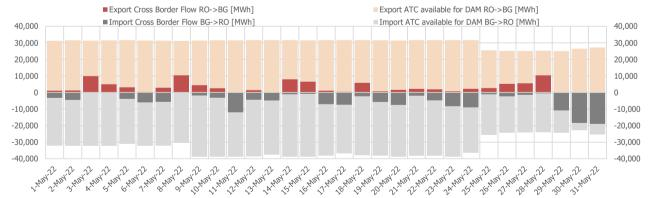


Figure 5: Daily evolution of available ATC for implicit auctions and of cross border flows coupling results on Bulgaria border - SDAC coupling

Centralised Market for Electricity Bilateral Contracts (CMBC-EA, CMBC-EA, CMBC-CN, PCE-ESRE-CV)				
		May	2022	
Traded Volume with Delivery in	the analysed month [MWh]	Market Share [%]		
2,064,654	<b>+1.91%</b>	48.83		

Centralised Market with double continuous negotiation for Electricity Bilateral Contracts			
			May 2022
Traded Volume with Delivery	in the analysed month [MWh]	Market Share [%]	
1,523,616	-4.65%	36.03	

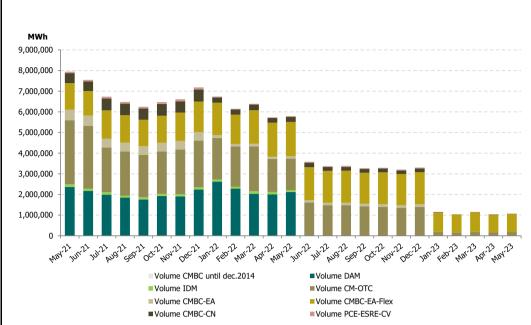


Figure 6: Monthly development of traded volumes on DAM and centralised market for bilateral contracts with delivery in the analysed period

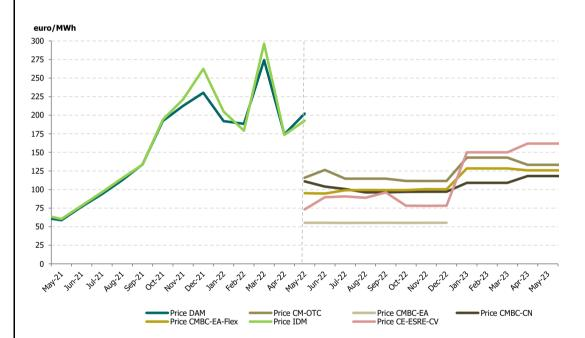


Figure 7: Monthly development of average price on DAM and on centralised market for bilateral contracts

Green Certificates anonymous Cent	ralised	Spot Market		May 2022
Number of Green Certificates			Price* [euro/certificate]	
16,471	_	-99.10%	29.40	

<b>Green Certificates anonymous Centralised Term Market</b>	May 2022
Number of Green Certificates	Price* [euro/certificate]
0 -	-

<sup>\*</sup>The price in Romanian currency was converted to euro using the average exchange rate for the previous year published by National Bank of Romania (NBR). This reference exchange rate respects the provisions of the Law 220/27.10.2008, with further amendments and additions.

