

Opcom

MONTHLY MARKET REPORT DECEMBER 2020



Day-Ahead Market - December 2020

Number of registered participants on Day Ahead Market: **367** Number of active market participants [participants/month]: **288** Average number of active market participants [participants/day]: **270** Average price (arithmetic mean) [euro/MWh]: **58.37** Average price (weighted mean) [euro/MWh]: **60.84** Total traded volume [MWh]: **2,117,993.7** Average traded volume [MWhh]: **2,846.8** DAM Share of forecasted net consumption [%]: **41.11** Value [mil. euro]: **128.87**

Period	Total Traded Volume [MWh]	Average Traded Volume [MWh/h]	DAM Share [%]	Average Price [euro/MWh]	Value of Transactions [euro]
December 2019	2,071,822.6	2,784.7	41.22%	40.89	89,108,061.50
December 2020	2,117,993.7	2,846.8	41.11%	58.37	128,866,545.79
Variation	▲ +2.23%	▲ +2.23%	-0.25%	▲ +42.77%	▲ +44.62%

Period	Total Traded Volume [MWh]	Average Traded Volume [MWh/h]	DAM Share [%]	Average Price [euro/MWh]	Value of Transactions [euro]
November 2020	1,787,996.0	2,483.3	36.66%	48.63	90,240,625.74
December 2020	2,117,993.7	2,846.8	41.11%	58.37	128,866,545.79
Variation	▲ +18.46%	▲ +14.64%	▲ +12.14%	▲ +20.04%	▲ +42.80%

Intraday Market - December 2020

Number of registered participants on IDM: **160** Number of active market participants [participants/month]: **92** Average price (weighted mean) [euro/MWh]: **68.21** Total traded volume [MWh]: **73,383.1** Average traded volume [MWh/h]: **98.6** IDM Share of forecasted net consumption [%]: **1.42** Value [mil. euro]: **5.01**

Period	Total Traded Volume [MWh]	Average Traded Volume [MWh/h]	DAM Share [%]	Average price (weighted mean) [euro/MWh]	Value of Transactions [euro]
December 2019	59,349.7	79.8	1.18%	29.35	1,741,801.86
December 2020	73,383.1	98.6	1.42%	68.21	5,005,134.00
Variation	▲ +23.65%	+23.65%	▲ +20.65%	▲ +132.40%	▲ +187.35%

Period	Total Traded Volume [MWh]	Average Traded Volume [MWh/h]	DAM Share [%]	Average price (weighted mean) [euro/MWh]	Value of Transactions [euro]
November 2020	44,536.0	61.9	0.91%	49.19	2,190,586.52
December 2020	73,383.1	98.6	1.42%	68.21	5,005,134.00
Variation	▲ +64.77%	▲ +59.46%	▲ +55.98%	+ 38.67%	▲ +128.48%

Centralised Market for Bilateral Contracts - December 2020

Extended Auctions Mechanism - CMBC - EA operational until May 8, 2020

Traded Bilateral Contracts with Delivery in December:

- Number: 279
- Total traded volume [MWh]: 1,270,347.440
- Market Share of forecasted net consumption [%]: 24.66
- Average price (weighted mean) [euro/MWh]: 54.89
- Value [mil. euro]: 69.73

Flexible Extended Auctions Mechanism – CMBC - EA - flex

Number of registered participants on CMBC-EA: **239** Number of active market participants [participants/month]:**46**

Bilateral Contracts Traded in December:

- Number: **65**
- Total traded volume [MWh]: 2,149,676.940
- Average price (weighted mean) [euro/MWh]: 53.99
- Value [mil. euro]: 116.05

Traded Bilateral Contracts with Delivery in December:

- Number: 58
- Total traded volume [MWh]: 168,807.600
- Market Share of forecasted net consumption [%]: 3.28
- Average price (weighted mean) [euro/MWh]: 49.24
- Value [mil. euro]: 8.31

Continuous Negotiation mechanism

Number of registered participants on CMBC-CN: **205** Number of active market participants [participants/month]:**59**

Standard Contracts traded in December:

- Number of forward contracts: 2,966
- Total traded volume [MWh]: 353,373
- Average price (weighted mean) [euro/MWh]: 54.26
- Value [mil. euro]: 19.17

Traded Standard Contracts with Delivery in December:

- Number of forward contracts: 12,629
- Total traded volume [MWh]: 920,390
- Market Share of forecasted net consumption [%]: 17.87
- Average price (weighted mean) [euro/MWh]: 54.97
- Value [mil. euro]: 50.59

Centralised Market with double continuous negotiation for Electricity Bilateral Contracts - December 2020

2

Number of registered participants on CM-OTC: **91** Number of active market participants [participants/month]: **49**

Bilateral Contracts Traded in December:

- Total traded volume [MWh]: 1,989,511
- Average price (weighted mean) [euro/MWh]: 54.53
- Value [mil. euro]: 108.48
- Traded Bilateral Contracts with Delivery in December:
- Total traded volume [MWh]: 2,211,312
- Market Share of forecasted net consumption [%]: 42.93
- Average price (weighted mean) [euro/MWh]: 52.92
- Value [mil. euro]: 117.03

Centralised Market for Universal Service - December 2020 Number of registered participants on CMUS: 17 Number of active market participants [participants/month]: 2 Contracts Traded in December: • Number: 0 • Total traded volume [MWh]: 0 • Average price (weighted mean) [euro/MWh]: -• Value [mil. euro]: 0.00 Traded Contracts with Delivery in December: • Number: **0** • Total traded volume [MWh]: 0 • Market Share of forecasted net consumption [%]: 0.00 • Average price (weighted mean) [euro/MWh]: -• Value [mil. euro]: 0.00 Centralised Market for Electricity from Renewable Energy Sources Supported by Green Certificates - December 2020 Number of registered participants on CME-RES-GC: 145 Number of active market participants [participants/month]: 22 Contracts Traded in December: • Number: 4 Electricity: • Total traded volume [MWh]: 4,092.0 • Average price (weighted mean) [euro/MWh]: 48.99 • Value [mil. euro]: 0.20 Green Certificates: • Number: 7,068 • Average price (weighted mean) [euro/certificate]: 29.40 Traded Contracts with Delivery in December: • Number: **41** Electricity: • Total traded volume [MWh]: 55,531.2 • Market Share of forecasted net consumption [%]: 1.08 • Average price (weighted mean) [euro/MWh]: 37.19 • Value [mil. euro]: 2.06 **Green Certificates Market - December 2020** Number of registered participants on Green Certificates Market: 931 **Green Certificates anonymous Centralised Spot Market** Number of active market participants [participants/month]:174 Green Certificates traded in December: • Number: **1,333,871** • Average price (weighted mean) [euro/certificate]: 29.40 **Green Certificates anonymous Centralised Term Market** Number of active market participants [participants/month]: 52 Green Certificates traded in December: • Number: 4,000 • Average price (weighted mean) [euro/certificate]: 29.40

Day Ahead Market for Natural Gas - December 2020

Number of registered participants on DAM-NG: **29** Number of active market participants [participants/month]:**0** Average price (weighted mean) [lei/MWh]: **-**Total traded volume [MWh]: **0** Value [mil. lei]: **0.00**

Centralised Market for Natural Gas - Trading Mechanism PCGN-LN - December 2020

Number of registered participants on PCGN-LN: **33** Number of active market participants [participants/month]: **2**

Standard Contracts traded in December:

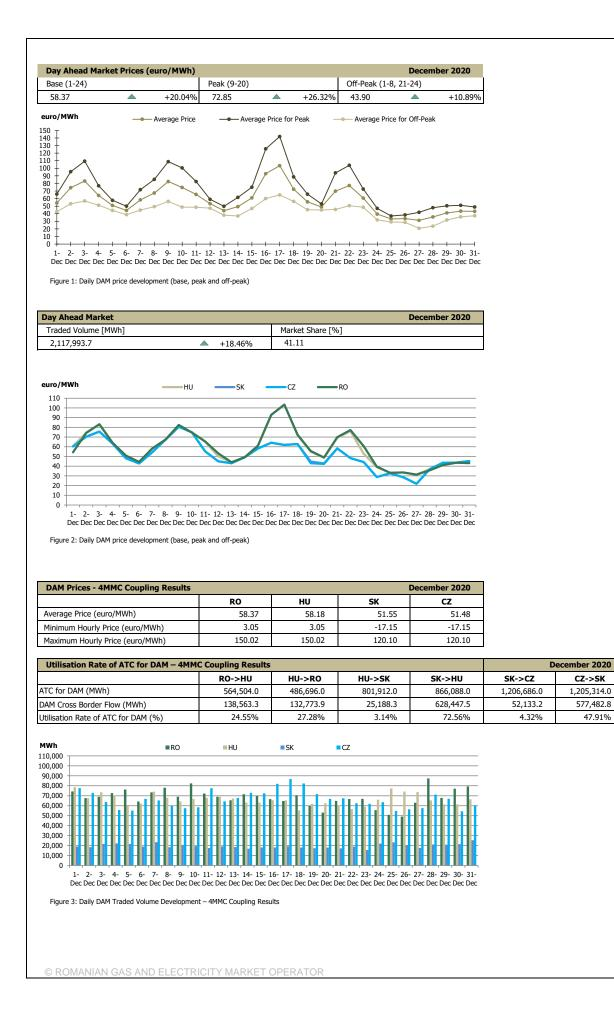
- Total traded volume [MWh]: 0
- Average price (weighted mean) [lei/MWh]: -
- Value [mil. lei]: **0.00**

Traded Standard Contracts with Delivery in December:

- Total traded volume [MWh]: 367,350
- Average price (weighted mean) [lei/MWh]: 88.64
- Value [mil. lei]: 32.56

For more information about the Power Market results of the analyzed month, the reader is referred to OPCOM website: <u>www.opcom.ro</u>

4



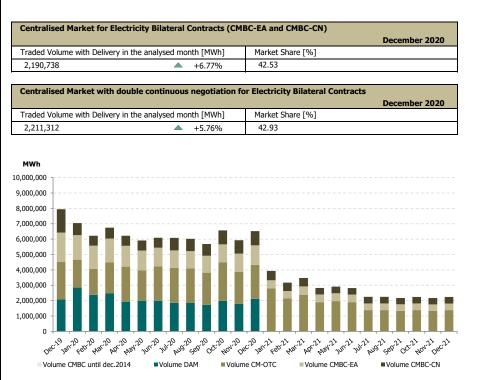


Figure 4: Monthly development of traded volumes on DAM and centralised market for bilateral contracts (CMBC, CMBC-EA, CMBC-CN, CM-OTC) with delivery in the analysed period

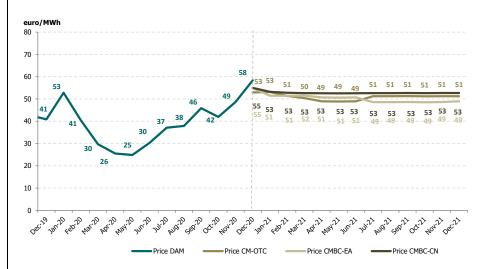


Figure 5: Monthly development of average price on DAM and on centralised market for bilateral contracts (CMBC-EA, CMBC-CN, CM-OTC)

Green Certificates anonymous	December 2020		
Number of Green Certificates		Price* [euro/certificate]	
1,333,871	+29567.95%	29.40	

Green Certificates anonymous Centralised Term Market				December 2020
Number of Green Certificates			Price* [euro/certificate]	
4,000		-88.57%	29.40	

*The price in Romanian currency was converted to euro using the average exchange rate for the last month of the previous year published by National Bank of Romania (NBR). This reference exchange rate respects the provisions of the Law 220/27.10.2008, with further amendments and additions.

6

Opcom

www.opcom.ro Bd. Hristo Botev 16-18 București 030236 ROMÂNIA