opcom Romanian gas and electricity market operator

# **Opcom**

MONTHLY MARKET REPORT
SEPTEMBER 2016

Romanian gas and electricity market operator

# Day-Ahead Market - September 2016

Number of registered participants on Day Ahead Market: **325**Number of active market participants [participants/month]: **243**Average number of active market participants [participants/day]: **230** 

Average price (arithmetic mean) [EUR/MWh]: **35.77** Average price (weighted mean) [EUR/MWh]: **35.92** 

Total traded volume [MWh]: 2,164,677.4 Average traded volume [MWh/h]: 3,006.5

DAM share of net forecasted consumption [%]: 51.29

Value [mil. EUR]: 77.75

Period	Total Traded Volume [MWh]	Average Traded Volume [MWh/h]	DAM Share [%]	Average Price [EUR/MWh]	Value of Transactions [EUR]
September-15	1,756,069.8	2,439.0	42.35%	41.25	73,563,631.31
September-16	2,164,677.4	3,006.5	51.29%	35.77	77,748,184.56
Variation	<b>▲</b> +23.27%	<b>▲</b> +23.27%	<b>▲</b> +21.11%	▼-13.27%	<b>▲</b> +5.69%

Period	Total Traded Volume [MWh]	Average Traded Volume [MWh/h]	DAM Share [%]	Average Price [EUR/MWh]	Value of Transactions [EUR]
August-16	2,267,758.9	3,048.1	52.41%	31.59	73,126,217.92
September-16	2,164,677.4	3,006.5	51.29%	35.77	77,748,184.56
Variation	<b>V</b> -4.55%	<b>▼</b> -1.36%	<b>V</b> -2.14%	<b>▲</b> +13.23%	▲+6.32%

# Intraday Market - September 2016

Number of registered participants on IDM: 115

Number of active market participants [participants/month]: 49

Average price (weighted mean) [EUR/MWh]: 28.90

Total traded volume [MWh]: **7,425.230**Average traded volume [MWh/h]: **10.313** 

Value [EUR]: 214,587.99

### Centralized Market for Bilateral Contracts - September 2016

Extended Auctions Mechanism - CMBC - EA

Number of registered participants on CMBC-EA: 349

Bilateral Contracts Traded in September:

• Number of Traded Offers: 47

Traded electricity volume [MWh]: 773, 663.000
Average price (weighted mean) [EUR/MWh]: 33.60

• Value [mil. EUR]: 25.99

Bilateral Contracts with Delivery in September:

• Number: 331

• Electricity Volume [MWh]: 1,421,118.880

• Market Share out of the estimated consumption [%]: 33.67

• Average price (weighted mean) [EUR/MWh]: 36.23

• Value [mil. EUR]: 51.49

## **Continuous Negotiation mechanism**

Number of registered participants on CMBC-CN: 161

Standard Contracts traded in September:

• Number of forward contracts: 2,249

• Traded electricity volume [MWh]: 895,033.000

• Average price (weighted mean) [EUR/MWh]: 35.46

• Value [mil. EUR]: 31.74

Standard Contracts with Delivery in September:

- Number of forward contracts: 2,321
- Electricity Volume [MWh]: 1,354,352.000
- Market Share out of the estimated consumption [%]: 32.09
- Average price (weighted mean) [EUR/MWh]: 35.01
- Value [mil. EUR]: 47.42

## Centralized Market with double continuous negotiation for Electricity Bilateral Contracts - September 2016

Number of registered participants on CM-OTC: 100

Bilateral Contracts Traded in September:

- Number of market participants with concluded trades [participants/month]: 50
- Average price (weighted mean) [EUR/MWh]: 35.05
- Total traded volume [MWh]: 2,769,368.000
- Value [mil. EUR]: 97.06

Bilateral Contracts with Delivery in September:

- Number of market participants with concluded trades [participants/month]: 63
- Average price (weighted mean) [EUR/MWh]: 35.86
- Total traded volume [MWh]: 2,986,504.000
- Market Share out of the estimated consumption [%]: 70.76
- Value [mil. EUR]: 107.10

# Centralized Market for Universal Service - September 2016

Number of registered participants on CMUS: 35

Bilateral Contracts Traded in September:

#### PCSU\_B\_T4\_16

- Number of forward contracts: 725
- Traded electricity volume [MWh]: 1,601,525
- Price [EUR/MWh]: **35.39**
- Value [mil. EUR]: 56.68

## PCSU\_V06-24\_T4\_16

- Number of forward contracts: 322
- Traded electricity volume [MWh]: 533,232
- Price [EUR/MWh]: 39.81
- Value [mil. EUR]: 21.29

# PCSU\_V17-22\_T4\_16

- Number of forward contracts: 335
- Traded electricity volume [MWh]: 154,100
- Price [EUR/MWh]: 44.99

Value [mil. EUR]: 6.93

Contracts with Delivery in September:

- Number of traded contracts: 1,245
- Electricity Volume [MWh]: 691,320.000
- Average price (weighted mean) [EUR/MWh]: 37.43
- Value [mil. EUR]: 25.88

## **Green Certificates Market - September 2016**

Number of registered participants on Green Certificates Market: 886

## **Centralized Market for Green Certificates**

Green Certificates traded in September:

- Number: 300
- Average price (weighted mean)\* [EUR/certificate]: 29.40
- Number of active market participants: 55

## **Green Certificates Bilateral Contracts Market**

Green Certificates traded in September:

- Number: 251,263
- Average price (weighted mean)\* [EUR/certificate]: 29.40
- Number of active market participants: 162

For more information about the Power Market results of September 2016 the reader is referred to OPCOM website: www.opcom.ro

<sup>\*</sup> For the month in which the weighted average price value by rounding the hundredth order is situated outside the traded limit values approved by ANRE, it will be applied the rounding down or up to the hundredth order taking into account the framing sense of the admissible limits.

Day Ahead Market Prices (EUR/MWh) September 201					September 2016
Base (1-24)		Peak (9-20)		Off-Peak (1-8	3 & 21-24)
35.77	<b>▲</b> +13.23%	39.15	<b>▲</b> +12.91%	32.39	<b>▲</b> +13.62%

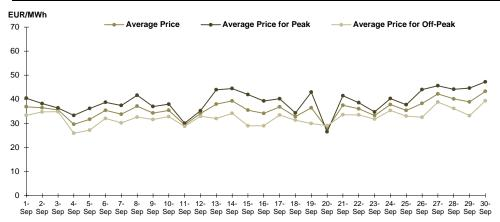


Figure 1: Daily DAM price development (base, peak and off-peak)

Day Ahead Market		September 2016
Traded Volume [MWh]		Market Share [%]
2,164,677.4	<b>▼</b> -4.55%	51.29

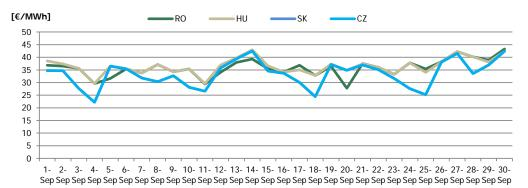


Figure 2: Daily Average DAM Price Development – 4MMC Coupling Results

DAM Prices - 4MMC Coupling Results				September 2016		
	RO	HU	SK	CZ		
Average Price [euro/MWh]	35.77	36.45	33.41	33.41		
Minimum Hourly Price [euro/MWh]	16.72	16.72	14.00	14.00		
Maximum Hourly Price [euro/MWh]	57.54	61.69	61.69	61.69		

Utilisation Rate of ATC for DAM – 4MMC Coupling Results  September 2016							
	RO->HU	HU->RO	HU->SK	SK->HU	SK->CZ	CZ->SK	
ATC for DAM (MW)	195,709.0	661,091.0	901,276.0	231,024.0	1,384,527.0	702,673.0	
DAM Cross Border Flow (MWh)	29,716.9	232,477.2	72,196.8	125,024.9	100,003.5	77,582.7	
Utilisation Rate of ATC for DAM (%)	15.18%	35.17%	8.01%	54.12%	7.22%	11.04%	

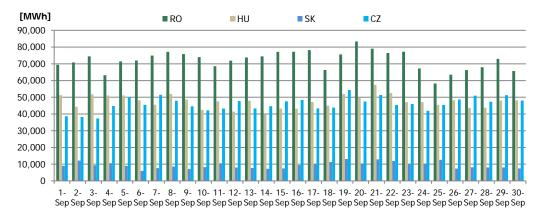


Figure 3: Daily DAM Traded Volume Development – 4MMC Coupling Results

Centralized Market for Electricity Bilateral Contracts (CMBC-EA and CMBC-CN)					
September 201					
Delivery Volume [MWh]		Market Share [%]			
2,775,471	<b>▲</b> +0.58%	65.76			

Centralized Market with double continuous negotiation for Electricity Bilateral Contracts September 2016				
Delivery Volume [MWh]		Market Share [%]		
2,986,504	+2.24%	70.76		

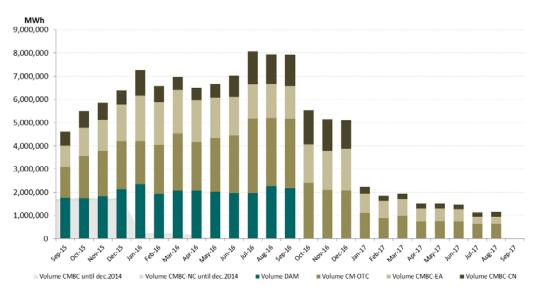


Figure 4: Monthly development for DAM transactions and deliveries according to contracts concluded on centralized market for bilateral contracts

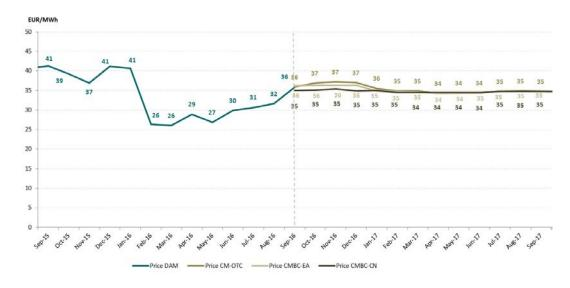


Figure 5: Monthly development for DAM average price and average price for deliveries according to concluded bilateral contracts

Centralized Market for Green Certificates	September 2016
Number of Green Certificates	Price* [EUR/certificate]
300	29.40



Figure 6: Monthly development for price and number of traded green certificates traded on CMGC

<b>Green Certificates Bilatera</b>	l Contracts Market		September 2016
Number of Green Certificates		Price* [EUR/certificate]	
251,263	<b>A</b> + 60.81%	29.40	0.00%

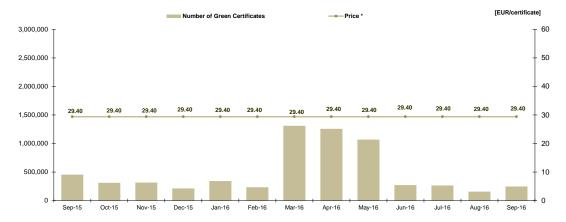


Figure 7: Monthly development for price and number of traded green certificates traded on GCBCM

<sup>\*</sup>The price in Romanian currency was converted to EUR using the average exchange rate for the last month of the previous year published by National Bank of Romania (NBR). This reference exchange rate respects the provisions of the Law 220/27.10.2008, with further amendments and additions.

