

earning every day-ahead your trust stepping forward to the future

**om** Romanian gas and electricity market operator

# Opcom

**MONTHLY MARKET REPORT** 

**AUGUST 2016** 



earning every day-ahead your trust stepping forward to the future

Romanian gas and electricity market operator

# Day-Ahead Market - August 2016

Number of registered participants on Day Ahead Market: **325** Number of active market participants [participants/month]: **245** Average number of active market participants [participants/day]: **231** Average price (arithmetic mean) [EUR/MWh]: **31.59** Average price (weighted mean) [EUR/MWh]: **32.25** Total traded volume [MWh]: **2,267,758.9** Average traded volume [MWh/h]: **3,048.1** DAM share of net forecasted consumption [%]: **52.41** Value [mil. EUR]: **73.13** 

Period	Total Traded Volume [MWh]	Average Traded Volume [MWh/h]	DAM Share [%]	Average Price [EUR/MWh]	Value of Transactions [EUR]
August-15	1,602,959.7	2,154.5	37.30%	40.72	65,967,287.60
August-16	2,267,758.9	3,048.1	52.41%	31.59	73,126,217.92
Variation	<b>▲</b> +41.47%	<b>▲</b> +41.47%	<b>▲</b> +40.52%	<b>V</b> -22.40%	<b>▲</b> +10.85%

Period	Total Traded Volume [MWh]	Average Traded Volume [MWh/h]	DAM Share [%]	Average Price [EUR/MWh]	Value of Transactions [EUR]
July-16	1,981,172.3	2,662.9	44.10%	30.66	61,662,210.76
August-16	2,267,758.9	3,048.1	52.41%	31.59	73,126,217.92
Variation	▲+14.47%	<b>▲</b> +14.47%	<b>▲</b> +18.84%	▲+3.03%	<b>▲</b> +18.59%

# Intraday Market - August 2016

Number of registered participants on IDM: **114** Number of active market participants [participants/month]: **45** Average price (weighted mean) [EUR/MWh]: **28.79** Total traded volume [MWh]: **8,739.600** Average traded volume [MWh/h]: **11.747** Value [EUR]: **251,636.05** 

Centralized Market for Bilateral Contracts - August 2016 Extended Auctions Mechanism – CMBC - EA

Number of registered participants on CMBC-EA: 348

Bilateral Contracts Traded in August:

- Number of Traded Offers: 47
- Traded electricity volume [MWh]: 446,553.200
- Average price (weighted mean) [EUR/MWh]: 33.88
- Value [mil. EUR]: 15.13

Bilateral Contracts with Delivery in August:

- Number: 330
- Electricity Volume [MWh]: 1,469,783.520
- Market Share out of the estimated consumption [%]: 33.97
- Average price (weighted mean) [EUR/MWh]: 36.23
- Value [mil. EUR]: 53.25

# **Continuous Negotiation mechanism**

Number of registered participants on CMBC-CN: **162** Standard Contracts traded in August:

- Number of forward contracts: 354
- Traded electricity volume [MWh]: 391,392.000
- Average price (weighted mean) [EUR/MWh]: 33.75
- Value [mil. EUR]: 13.21

Standard Contracts with Delivery in August:

- Number of forward contracts: 1,927
- Electricity Volume [MWh]: 1,289,768.000
- Market Share out of the estimated consumption [%]: 29.81
- Average price (weighted mean) [EUR/MWh]: 35.17
- Value [mil. EUR]: 45.36

# Centralized Market with double continuous negotiation for Electricity Bilateral Contracts - August 2016

Number of registered participants on CM-OTC: 101

Bilateral Contracts Traded in August:

- Number of market participants with concluded trades [participants/month]: 46
- Average price (weighted mean) [EUR/MWh]: 35.08
- Total traded volume [MWh]: 1,867,822.000
- Value [mil. EUR]: 65.52

Bilateral Contracts with Delivery in August:

- Number of market participants with concluded trades [participants/month]: 62
- Average price (weighted mean) [EUR/MWh]: 35.94
- Total traded volume [MWh]: 2,921,208.000
- Market Share out of the estimated consumption [%]: 67.51
- Value [mil. EUR]: 104.98

# Centralized Market for Universal Service – August 2016

Number of registered participants on CMUS: 35

Contracts with Delivery in August:

- Number of traded contracts: 1,245
- Electricity Volume [MWh]: 714,364.000
- Average price (weighted mean) [EUR/MWh]: 37.43
- Value [mil. EUR]: 26.74

# Green Certificates Market - August 2016

Number of registered participants on Green Certificates Market: 882

# **Centralized Market for Green Certificates**

Green Certificates traded in August:

- Number: 0
- Average price (weighted mean)\* [EUR/certificate]: -
- Number of active market participants: 48

#### **Green Certificates Bilateral Contracts Market**

Green Certificates traded in August:

- Number: 156,246
- Average price (weighted mean)\* [EUR/certificate]: 29.40
- Number of active market participants: 141

\* For the month in which the weighted average price value by rounding the hundredth order is situated outside the traded limit values approved by ANRE, it will be applied the rounding down or up to the hundredth order taking into account the framing sense of the admissible limits.

For more information about the Power Market results of August 2016 the reader is referred to OPCOM website: www.opcom.ro

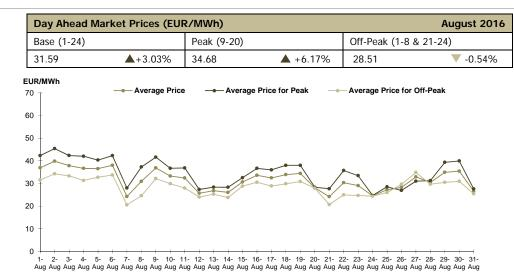


Figure 1: Daily DAM price development (base, peak and off-peak)

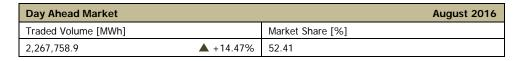






Figure 2: Daily Average DAM Price Development - 4MMC Coupling Results

DAM Prices - 4MMC Coupling Results August 201					
	RO	HU	SK	CZ	
Average Price [euro/MWh]	31.59	33.00	27.63	27.63	
Minimum Hourly Price [euro/MWh]	10.60	10.60	0.10	0.10	
Maximum Hourly Price [euro/MWh]	54.04	54.04	49.05	49.05	

Utilisation Rate of ATC for DAM – 4MMC Coupling Results August 2016							
	RO->HU	HU->RO	HU->SK	SK->HU	SK->CZ	CZ->SK	
ATC for DAM (MW)	246,220.0	740,180.0	1,007,376.0	185,424.0	1,501,902.0	645,698.0	
DAM Cross Border Flow (MWh)	55,693.8	138,440.9	38,505.5	144,251.8	170,919.9	28,989.7	
Utilisation Rate of ATC for DAM (%)	22.62%	18.70%	3.82%	77.80%	11.38%	4.49%	

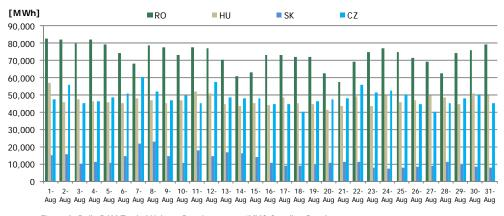


Figure 3: Daily DAM Traded Volume Development – 4MMC Coupling Results

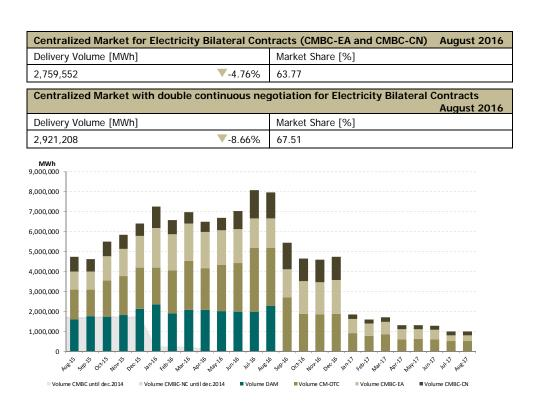


Figure 4: Monthly development for DAM transactions and deliveries according to contracts concluded on centralized market for bilateral contracts

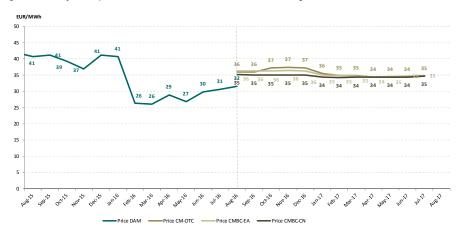


Figure 5: Monthly development for DAM average price and average price for deliveries according to concluded bilateral contracts





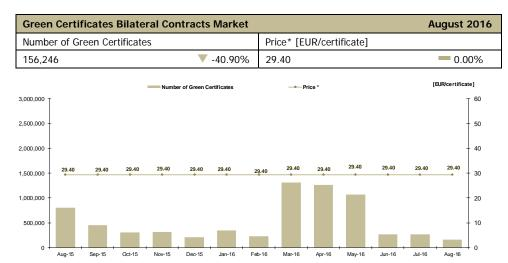


Figure 7: Monthly development for price and number of traded green certificates traded on GCBCM

\*The price in Romanian currency was converted to EUR using the average exchange rate for the last month of the previous year published by National Bank of Romania (NBR). This reference exchange rate respects the provisions of the Law 220/27.10.2008, with further amendments and additions.